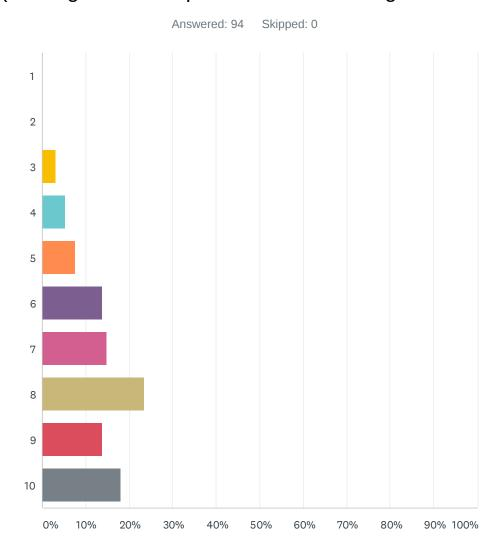
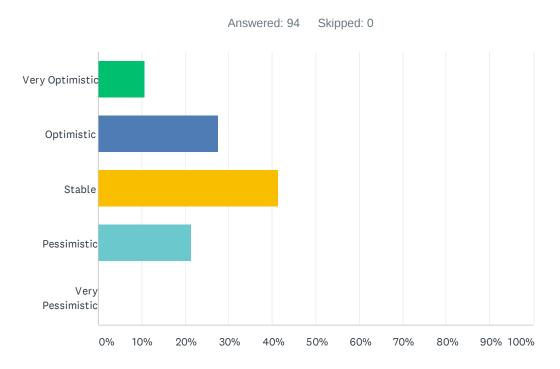
## Q1 On a scale of 1-10, how optimistic are you about your future operations? (1 being the least optimistic and 10 being the most optimistic):



#### IMA COVID-19 Indiana Manufacturing June 2020 Survey

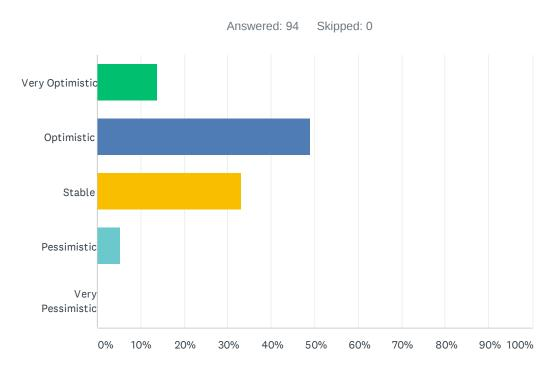
ANSWER CHOICES	RESPONSES	
1	0.00%	0
2	0.00%	0
3	3.19%	3
4	5.32%	5
5	7.45%	7
6	13.83%	13
7	14.89%	14
8	23.40%	22
9	13.83%	13
10	18.09%	17
Total Respondents: 94		

## Q2 What is your outlook for the health of your business in the next 6-12 months?



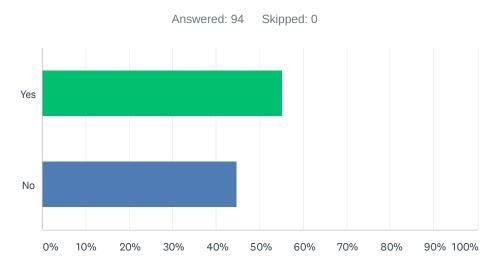
ANSWER CHOICES	RESPONSES	
Very Optimistic	10.64%	10
Optimistic	27.66%	26
Stable	41.49%	39
Pessimistic	21.28%	20
Very Pessimistic	0.00%	0
Total Respondents: 94		

## Q3 What is your outlook for the health of your business in the next 18-24 months?



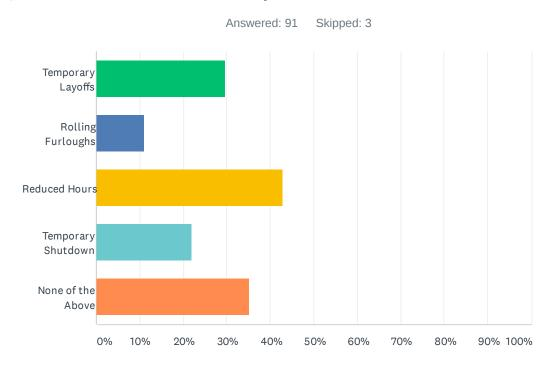
ANSWER CHOICES	RESPONSES	
Very Optimistic	13.83%	13
Optimistic	48.94%	46
Stable	32.98%	31
Pessimistic	5.32%	5
Very Pessimistic	0.00%	0
Total Respondents: 94		

## Q4 Has your company reduced workforce or reduced hours because of the coronavirus outbreak?



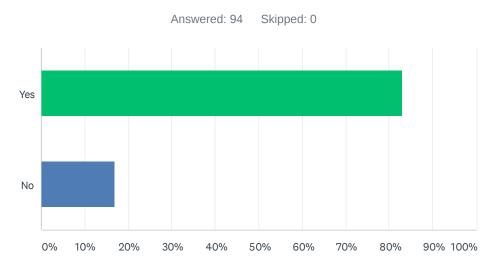
ANSWER CHOICES	RESPONSES	
Yes	55.32%	52
No	44.68%	42
Total Respondents: 94		

#### Q5 What actions related to your workforce have been taken?



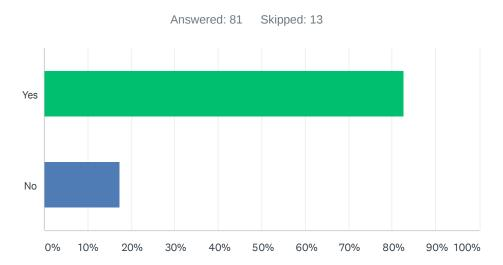
ANSWER CHOICES	RESPONSES	
Temporary Layoffs	29.67%	27
Rolling Furloughs	10.99%	10
Reduced Hours	42.86%	39
Temporary Shutdown	21.98%	20
None of the Above	35.16%	32
Total Respondents: 91		

## Q6 Has your company altered production operations in efforts to reduce the chance of coronavirus spread?



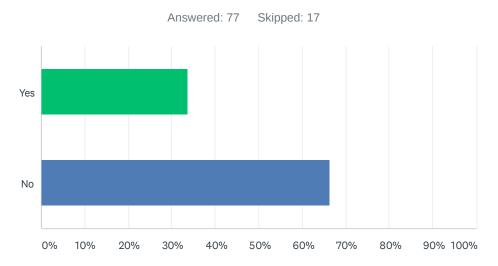
ANSWER CHOICES	RESPONSES	
Yes	82.98%	78
No	17.02%	16
Total Respondents: 94		

## Q7 If you answered yes (your company altered production operations in efforts to reduce the chance of coronavirus spread), has your company increased the distance between workers?



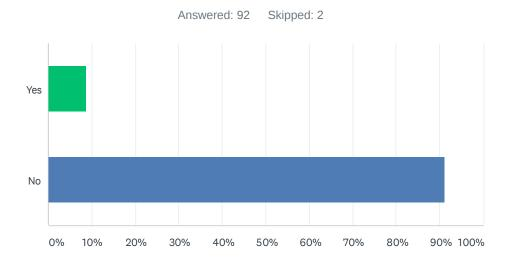
ANSWER CHOICES	RESPONSES	
Yes	82.72%	67
No	17.28%	14
Total Respondents: 81		

# Q8 If you answered yes (your company altered production operations in efforts to reduce the chance of coronavirus spread), has your company reconfigured placement of equipment?



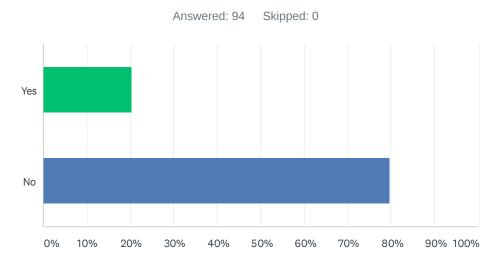
ANSWER CHOICES	RESPONSES	
Yes	33.77%	26
No	66.23%	51
Total Respondents: 77		

#### Q9 Has your company added shifts?



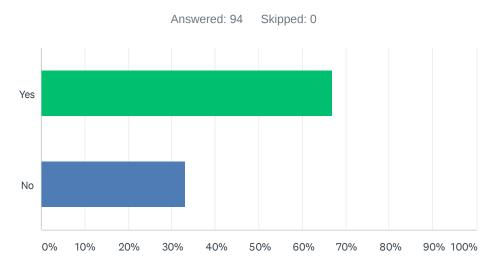
ANSWER CHOICES	RESPONSES	
Yes	8.70%	8
No	91.30%	84
Total Respondents: 92		

#### Q10 Has your company reduced the number of shifts?



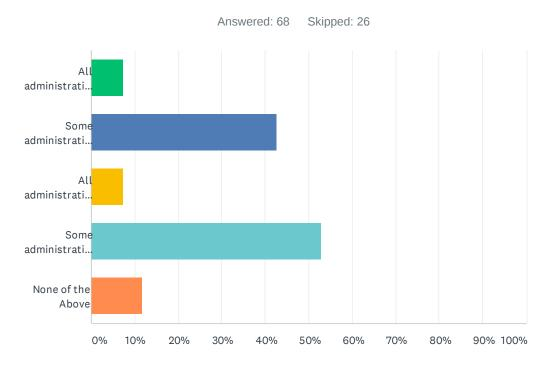
ANSWER CHOICES	RESPONSES	
Yes	20.21%	19
No	79.79%	75
Total Respondents: 94		

## Q11 Has your company allowed or required non-production/administrative staff to continue working from home?



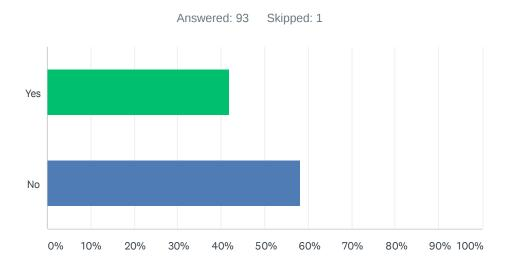
ANSWER CHOICES	RESPONSES	
Yes	67.02%	63
No	32.98%	31
Total Respondents: 94		

#### Q12 If yes (your company allowed or required nonproduction/administrative staff to continue working from home), which of the following best describes the arrangement?



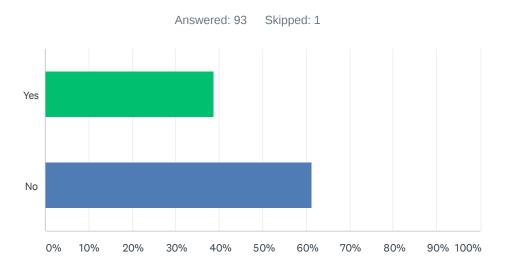
ANSWER CHOICES	RESPONSES	
All administrative staff work(ed) entirely from home	7.35%	5
Some administrative staff work(ed) entirely from home	42.65%	29
All administrative staff split working at the office and remote work	7.35%	5
Some administrative staff split working at the office and remote work	52.94%	36
None of the Above	11.76%	8
Total Respondents: 68		

## Q13 Is your company requiring employees to wear masks while at the worksite?



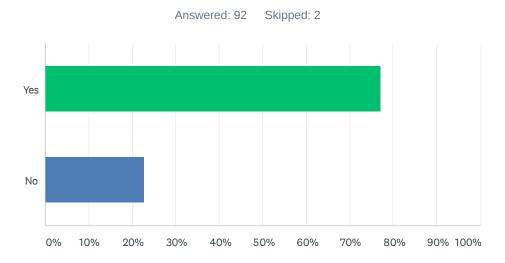
ANSWER CHOICES	RESPONSES	
Yes	41.94%	39
No	58.06%	54
Total Respondents: 93		

## Q14 Is your company performing temperature checks prior to the start of work?



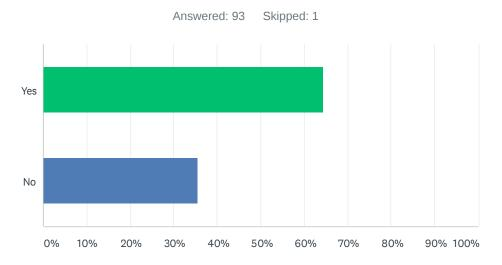
ANSWER CHOICES	RESPONSES	
Yes	38.71%	36
No	61.29%	57
Total Respondents: 93		

### Q15 Is your company requiring enhanced clearing procedures?



ANSWER CHOICES	RESPONSES	
Yes	77.17%	71
No	22.83%	21
TOTAL		92

#### Q16 Has your company restricted the use of or closed break areas?



ANSWER CHOICES	RESPONSES	
Yes	64.52%	60
No	35.48%	33
TOTAL		93